- "EZ Setup"- Guided Setup for First Time Users
- Utility Metering of Steam and Heating or Cooling Water
- Two Auxiliary 4-20mA Analog Inputs
- Auxiliary Pulse Input and Totalizer
- Menu Selectable Hardware & Software Features
- Internal Data Logging Option
- Isolated Pulse and Analog Outputs Standard
- RS-232 Port Standard, Provides Power for Modem
- RS-485 Optional
- Windows[™] Setup Software
- Stacked DP Transmitters

Description:

The ES-762 Flow Computer satisfies the instrument requirements for a variety of flowmeter types in liquid, steam and heat applications. Multiple flow equations are available in a single instrument with many advanced features. Two auxiliary current and one contact closure inputs are provided for secondary measurements.

The alphanumeric display offers measured parameters in easy to understand format. Manual access to measurements and display scrolling is supported

The versatility of the Flow Computer permits a wide measure of versatility within the instrument package. The various hardware inputs and outputs can be "soft" assigned to meet a variety of common application needs. The user "soft selects" the usage of each input/output while configuring the instrument.

Applications Include:

Steam Mass, Steam Heat, Chilled Water Only, Heated Water Only including Low DeltaT cutoff.

The isolated analog output can be chosen to follow the volume flow, corrected volume flow, mass flow, temperature, pressure, or density by means of a menu selection. Most hardware features are assignable by this method.

The user can assign the standard RS-232 Serial Port for external data logging, transaction printing, or for connection to a modem for remote meter reading.

A Service or Test mode is provided to assist the user during start-up system check out by monitoring inputs and exercising outputs. The system setup can also be printed.

Utility Metering Flow Computer with Auxiliary Inputs



- DDE Server & HMI Software Available
- Remote Metering by Wireless or Modem
- NEW! Attractive Wall Mount Enclosure

Specifications:

Environmental

Operating Temperature: 0 to +50 C Storage Temperature: -40 to +85 C Humidity: 0-95% Non-condensing Materials: UL, CSA, VDE approved

Display

Type: 2 lines of 20 characters

Types: Backlit LCD and VFD ordering options

Character Size: 0.3" nominal

User selectable label descriptors and units of measure

Keypad Type: Membrane Keypad Keypad Rating: Sealed to Nema 4

Number of keys: 16

Enclosure

Enclosure Options: Panel & Wall Mounting Styles

Size: See Dimensions

Depth behind panel: 6.5" including mating connector

Type: DIN

Materials: Plastic, UL94V-0, Flame retardant

Bezel: Textured per matt finish

Power Input

The factory equipped power option is internally fused. An internal line to line filter capacitor is provided for added transient suppression. MOV protection for surge transient is also supported

Universal AC Power: 85 to 276 Vrms, 50/60 Hz DC Power Option: 24 VDC (16 to 48 VDC)

Power Consumption AC Power: 6.5 V/A DC Power: 300 mA max.

990159 07/14/08

Flow Meter Types:

Linear: Vortex, Turbine, Positive Displacement, Magnetic, GilFlo, ILVA, Laminar and others

Square Law: Orifice, Venturi, Nozzle, V-Cone, Wedge, Averaging Pitot, Target, Accelabar and others Multi-Point Linearization: May be used with all flowmeter

types. Including: 16 point, UVC and dynamic compensation.

Flow Inputs: **Analog Input:**

Accuracy: 0.01% FS at 20° C

Ranges

Voltage: 0-10 VDC, 0-5 VDC, 1-5 VDC

Current: 4-20 mA, 0-20 mA,

4-20 mA stacked, 0-20 mA stacked

Basic Measurement Resolution: 16 bit

Update Rate: 4 updates/sec

Automatic Fault detection: Signal over/under-range,

Current Loop Broken

Calibration: Operator assisted learn mode

Extended calibration: Learns Zero and Full

Scale of each range

Fault Protection:

Fast Transient: 500 V Protection (capacitive

clamp)

Reverse Polarity: No ill effects

Over-Voltage Limit: 50 VDC Over voltage

protection

Over-Current Protection: Internally current limited

protected to 24VDC

Pulse Inputs:

Number of Flow Inputs: one Input Impedance: 10 k Ω nominal Trigger Level: (menu selectable)

High Level Input

Logic On: 2.5 to 30 VDC Logic Off: 0 to 2 VDC Low Level Input (mag pickup)

Selectable sensitivity: 10 mV and 100 mV Minimum Count Speed: 0.25 Hz (to maintain rate

display)

Maximum Count Speed: Selectable: 0 to 50 kHz

Overvoltage Protection: 50 VDC

Aux. Contact Closure Input:

Number of Contact Closure Inputs: one Input Impedance: 4.7 k Ω nominal

Trigger Level:

High Level Input

Logic On: 4 to 30 VDC Logic Off: 0 to 1 VDC Maximum Count Speed: 25 Hz

Excitation Voltage: 5 VDC Overvoltage Protection: 30 VDC

Temperature, Pressure, Density, and Aux 3/4 Inputs

The compensation inputs usage are menu selectable for temperature, temperature 2, pressure, density or not used. In addition, two auxiliary inputs are provided.

Calibration: Operator assisted learn mode

Operation: Ratiometric Accuracy: 0.01% FS at 20° C

Basic Measurement Resolution: 16 bit Update Rate: 2 updates/sec minimum

Automatic Fault detection:

Signal Over-range/under-range

Current Loop Broken

RTD short RTD open

Reverse Polarity: No ill effects

Over-Current Limit

(current input) Internally limited to protect input to

24 VDC)

Available Input Ranges

Current: 4-20 mA, 0-20 mA (4 inputs)

Resistance: 100 Ohms DIN RTD (2 inputs)

100 Ohm DIN RTD (DIN 43-760, BS 1904):

Three Wire Lead Compensation

Internal RTD linearization learns ice point

resistance

1 mA Excitation current with reverse polarity

protection

Temperature Resolution: 0.01 C

Stored Information (ROM)

Steam Tables (saturated & superheated),

Fluid Properties: Water, or Generic with user entries of

fluid properties

User Entered Stored Information (EEPROM / Nonvolatile RAM)

Transmitter Ranges, Signal Types

Fluid Properties

(reference density, expansion factor, specific heat, viscosity, isentropic exponent, combustion heating

Units Selections (English/Metric) Language Translations (optional)

Excitation Voltage

24 VDC @ 100 mA (fault protected)

Relay Outputs

The relay outputs usage is menu assignable to (Individually for each relay) Hi/Lo Rate Alarm, Hi/Lo Temperature Alarm, Hi/Lo Pressure Alarm, Pulse Output (pulse options), Aux.3, Aux.4, Wet Steam or General purpose warning (security).

Number of relays: 2

Contact Style: Form C contacts Contact Ratings: 240 V, 5 amp

Analog Outputs

The analog outputs are menu assignable to correspond to the Uncompensated Volume Rate, Aux.3, Aux.4, Mass Rate, Heat Rate, Temperature, Density, or Pressure.

Number of Outputs: 2

Type: Isolated Current Sourcing (shared common) Available Ranges: 0-20 mA, 4-20 mA (menu

selectable) Resolution: 16 bit

Accuracy: 0.05% FS at 20 Degrees C

Update Rate: 5 updates/sec

Temperature Drift: Less than 200 ppm/C

Maximum Load: 1000 ohms

Compliance Effect: Less than .05% Span

60 Hz rejection: 40 dB minimum

EMI: No effect at 3 V/M

Calibration: Operator assisted Learn Mode

Averaging: User entry of DSP Averaging constant to

cause a smooth control action

Listing: CE Compliant, UL/CSA Pending

Serial Communication

The serial port can be used for printing, datalogging, modem connection and communication with a computer. Power is provided for KEP's MPP2400N (modem) communication accessory.

RS-232:

Device ID: 01-99

Baud Rates: 300, 600, 1200, 2400, 4800, 9600,

Parity: None, Odd, Even

Handshaking: None, Software, Hardware

Print Setup: Configurable print list and formatting,

Compatible with external dataloggers.

RS-485:

Device ID: 01-247

Baud Rates: 300, 600, 1200, 2400, 4800, 9600,

19200

Parity: None, Odd, Even

Protocol: Modbus RTU (Half Duplex)

Data Logging

The data logger captures print list information to internal storage for approximately 1000 transactions. information can be used for later uploading or printing. Storage format is selectable for Comma-Carriage Return or Printer formats.

Isolated Pulse output

The isolated pulse output is menu assignable to Uncompensated Volume Total, Heat Total or Mass Total.

Pulse Output Form (menu selectable): Open Collector

NPN or 24 VDC voltage pulse Nominal On Voltage: 24 VDC Maximum Sink Current: 25 mA Maximum Source Current: 25 mA Maximum Off Voltage: 30 VDC Saturation Voltage: 0.4 VDC Pulse Duration: User selectable Pulse output buffer: 8 bit

Fault Protection

Reverse polarity: Shunt Diodes

Over-current Protected Over-voltage Protected

Real Time Clock

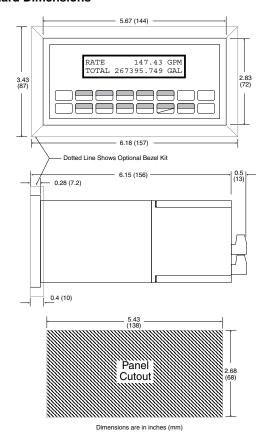
The Flow Computer is equipped with a non-volatile real time clock with display of time and date.

Format:

24 hour format for time Day, Month, Year for date

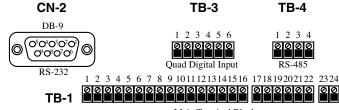


Standard Dimensions



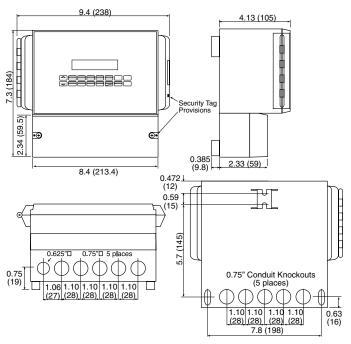
Terminal Designations

Terminal Layout



Main Terminal Block

Wall Mount ("W" mounting option) Dimensions



Ordering Information 13TB **ES762ST2** Series: ES762ST2 = Utility Metering Flow Computer Display Type:-L= LCD V= VFD Input Type: 1= 85 to 276 VAC 3= 24 VDC (16 to 48 VDC) **Network Card:** 1= RS485/Modbus (standard) Mounting: P= Panel Mount *N= NEMA 4 Wall Mount (see NEMAtrol) *W= NEMA 12/13 Wall Mount w/ Clear Cover Options:

13 = Superchip; 2 relay, Positive heat only (standard)

TB= RS485 Terminal Block standard for

Panel Mount (P) and NEMA4 Wall (N) Mounting Styles

Accessories:

KEPS-KEP1-32

KEP RS232 for SUPERtrol 1, SUPERtrol 1LE,

SUPERtrol 2 and LEVELtrol 2 • 32 Bit DDE Server

KEPS-MBS32

Supports RS485 for ST1, ST1LE, ST2,

LT2, MRT, DRT & MB2 (Modbus RTU)

Modem Available, see MPP-56KN, MPP-2400 and MPP-2400N

Serial printer available, see P1000, P295

Ethernet Port Server available, see IEPS

RS-422/485 to RS-232 Communication Adaptor available, see CA285

RS232 Extender Cable: P/N=13220-<length in inches>

Remote metering and data collection software available, see TROLlink