THERMAL IMAGING CAMERA BENCH TOP TEST KIT



- Entry Level R&D
- Industrial Labs
- Education
- PCB and Circuit-Board Analysis



FLIR THERMAL CAMERA BENCH TOP TEST KITS


No one can afford costly product recalls and do-overs caused by inadequate temperature measurement devices. So FLIR developed an innovative alternative that you can't afford to pass up.


Throw out the rat's nest of thermocouples, the painstaking IR thermometer guns, and all the questionable results that go with them. Know exactly where to measure, trust your findings every time, and become far more productive with the FLIR Bench Top Test Thermal Kits.

Thermocouples are limited to a best guess of where the right measurement points might be and often create undesirable heat sinks that alter a target's thermal properties. A spot pyrometer isn't very effective either. Like a thermocouple, it only measures one point at a time. Worse, it merely senses the average temperature of an area, and the farther away from the object, the greater the discrepancy.

But with the thermal imaging camera in a FLIR Bench Top Test Thermal Kit, you can detect thousands of measurement points in each thermal image and get reliable data in seconds. Together with the kit's lens choices and advanced IR analysis software for use in Industrial and R&D labs, FLIR now offers the most dependable thermal imaging solution to help paint the complete picture and get it right the first time.







Features



Thermal images making the difference

Eliminate risky guesswork with instant non-contact readings that deliver up to 327,680 repeatable, accurate temperature measurements in each thermographic image.



Portable & Easy-to-Operate

Compact at less than 1 kg for E40 and T430sc, and less than 300 gram for A35 and A65 models, the camera takes up little bench space and can be easily moved to other test stations.



Spot-on Detection

FLIR's high accuracy of up to $\pm 2\%$ (or $\pm 2^{\circ}$ C) of reading with down to <0.030°C sensitivity lets you see the fine thermal variations necessary for critical documentation.



On-Camera Measurement Analysis

Spot and area measurement tools are built into the touchscreen of both the T430sc and E40 camera's providing quick temperature analysis on live thermal imagery or recorded snapshots.



Optics Options

View an entire printed circuit board from a distance or zoom in to a 50 μ m spot size with additional close focus lens. (valid for T430sc model).



Movie Recording & Data Logging

Stream to a PC via USB from an E40 or T430sc, or over Gigabit Ethernet from an A35, A65 to display, record, and further analyse images. Chart time vs. temperature for spot and area measurements with the kit's real-time IR analysis software ResearchIR.

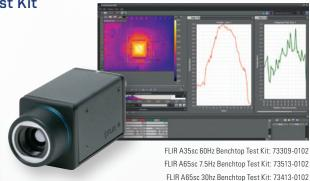
COMPLETE VALUE PACKS!

FLIR A65/35 Thermal Camera Bench Top Test Kit

- A65 or A35 thermal camera
- Manual focus 48° on A35 and 45° on A65
- ResearchIR: Real-time image/data logging and plotting software
- Camera tripod adapter for locked-down targeting
- PoE injector (Power over ethernet)



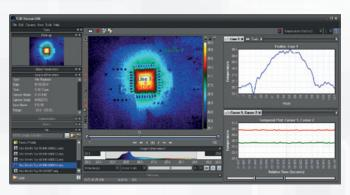






FLIR E40 Thermal Camera Bench Top Test Kit

- E40 thermal camera
- 19,200 pixels/spots per image
- 25° lens in the package
- Measurements down to 50µm with optional close-up lens
- ResearchIR: Real-time image/data logging and plotting software
- Possible to attach to a tripod.







* After product registration on www.flir.com



Optional close-up lenses available
FLIR E40 Bench Test Thermal Kit camera:
64501-0114

FLIR T430sc Thermal Camera Bench Top Test Kit

- T430sc thermal camera
- 76,800 pixels/spots per image
- 25° lens in the package
- Remote and auto focus
- Optional close-up lenses for measurement at 50μm and 100μm exist
- ResearchIR: Real-time image/data logging and plotting software
- Possible to attach to a tripod





FLIR T430sc Thermal Camera Bench Top Test Kits: 62104-2204

R&D - SCIENCE SOFTWARE, TURNING TOOLS INTO SOLUTIONS

At FLIR, we recognize that our job is to go beyond producing the best possible thermal imaging camera systems. We are committed to enabling all users of our thermal imaging camera systems to work more efficiently and productively by providing them with the most professional camera-software combination.

FLIR ResearchIR

FLIR ResearchIR is aimed at R&D / Science users of thermal imaging cameras with a cooled or uncooled detector. FLIR ResearchIR takes the most out of your thermal imaging camera and allows high speed recording and advanced thermal pattern analysis. ResearchIR is the perfect tool for industrial R&D labs.

FLIR ResearchIR key features:

- View, record and store images at high speed
- · Post-processing of fast thermal events
- Generate time-temperature plots from live images or recorded sequences
- Advanced Start/Stop recording conditions
- · Unlimited number of analysis functions (Spot, Line, Area)

- File organizer
- Zoom & Pan allows a closer look
- Multiple user-configurable tabs for live images, recorded images or plot









Specifications	A35	A65	E40	T430sc
Resolution	320 x 256	640 x 512	160 x 120	320 x 240
Sensitivity/NETD	<0.05°C @ +30°C /50 mK	<0.05°C @ +30°C /50 mK	<0.07°C @ +30°C / 70 mK	<0.030°C
Accuracy	±5°C or ±5% of reading	±5°C or ±5% of reading	±2°C or ±2% of reading	±2°C or ±2% of reading
Temperature Range	-25°C to +135°C (-13°F to +275°F) -40°C to +550°C (-40°F to +1022°F)	-25°C to +135°C (-13°F to +275°F) -40°C to +550°C (-40°F to +1022°F)	-20°C to 120°C (-4°F to +248°F) 0°C to 650°C (+32°F to +1202°F)	-20°C to 120°C (-4°F to +248°F) 0°C to 650°C (+32°F to +1202°F)
Built-In Digital Camera	NA	NA	3.1 Mpixel	3.1 Mpixel
On-Camera Analysis	NA	NA	Center spot Hot spot Cold spot 3 spots Difference temperature (two versions)	Center spot Hot spot Cold spot 3 spots Difference temperature (two versions)
Digital Data Streaming to PC	Gigabit Ethernet	Gigabit Ethernet	via USB	via USB
ResearchIR Software Included	Yes	Yes	Yes	Yes

FLIR Commercial Systems

Luxemburgstraat 2 B-2321 Meer Belgium Tel.: +32 (0)3 665 51 00 Fax: +32 (0)3 303 56 24 e-mail: flir@flir.com

www.flir.com

FLIR Systems, Inc.

9 Townsend West Nashua, NH 06063 USA PH: +1 866.477.3687 PH: +1 603.324.7611 research@flir.com

Authorized FLIR dealer:

Specifications are subject to change without notice

©Copyright 2017, FLIR Systems, Inc. All other brand and product names are trademarks of their respective owners.

The images displayed may not be representative of the actual resolution of the camera shown. Images for illustrative purposes only. Updated (01/24/17)

