# **ESwitch**

# **Power Switch**

# The solution that will help you to save money!

# Easy replacement for mechanical contactors

Mechanical contactors controlling heating elements may operate three million times per year. The lifetime of these contactors is between 1 and 3 years; therefore they need to be replaced regularly during the typical life of an industrial machine.

ESwitch is an interesting solution to solve this problem. Because the contact is electronic, the lifetime is significantly extended. Its wiring is as simple as for a mechanical contactor and the mounting is very easy: just clip it on a DIN rail! It features a broad range of AC and DC command signals with a front face LED to display the input status to help commissioning and diagnostics.

#### Extend the life of your heaters

Tests performed by a well-known heater supplier have shown that heaters can last up to seven times longer when used with a solid state contactor. Faster on/off cycle times cause less thermal expansion and contraction and thus reduce breakage due to fatigue and thermo-mechanical stress. So by preserving the heating elements, ESwitch will allow you to maximize your ROI:

- Increase lifetime of heating elements
- Reduce downtime
- Minimise scrap
- Improve yield and productivity

By combining robustness, security of operations with simplicity of integration and use, ESwitch offers the best ratio of 'performance versus price' for the power switches market.



#### Easy

- No configuration
- Simplified installation
- Global standardisation

#### Robust

- Reduce maintenance costs
- Reduce downtime
- Reliable operation

#### Safe

- Partial Load Failure alarm
- Heating circuit dysfunction prevention
- Red light PLF detection

#### Ideal for

- Injection moulding
- Thermo-forming
- · Multi-zone heating
- Autoclaves
- Ovens

**Eurotherm**®

by Schneider Electric

# Simple and performing

# **Easy**

Whether replacing an existing product or designing a new process, ESwitch will make you gain time and money. Careful consideration have been given in the design of this power switch to simplify your life from installation to operation.



#### Easy to install

- Nothing to configure plug and play product
- Nothing to fix just clip onto DIN rail
- Minimal connection pre-wireable plug in connector for the input signal and no need for electronics supply (self-powered)

#### Easy to integrate

- Compact dimensions to reduce cabinet costs
- Global standard approvals and international voltages allow for worldwide use.
- · Consistent form factor same height and depth across the range
- Ideal form and fit drop in replacement for Eurotherm TE10S

#### Easy to set up

• No adjustment except for the partial load failure option

## Robust

Facing a more competitive market, you have to reduce your manufacturing costs while maintaining your quality requirements.



Thanks to its robustness and control performance, ESwitch will allow you to reach this dual goal with reducing downtime.

- No specific maintenance thanks to the use of power thyristor technology
- Robust Reliable operation even under extremes environmental conditions: temperature (up to 55°C) – humidity (95%max) – altitude (2000m)

# Prevention and Safety -

With the Partial Load Failure alarm, ESwitch brings an added information on the process control by preventing dysfunction in the heating circuit . As a matter of fact, the 'Partial Load Failure' (PLF) feature (in option) detects any loss of one or more parallel heating elements (resistive or SWIR). The discrimination is 1 element in 6 for single phase load



The PLF detection is indicated by :

- · Red indicator light (LED) on front fascia
- Changes of the alarm relay state.

# Compliance -

The ESwitch solid state contactor offer peace of mind for all the industrial users: OEMs,




integrators, maintenance engineers, site managers, working in a global environment where industry regulations form an essential part of the engineering supply chain.

- · Conformity to cUL standard
- CE compliance
- · China RoHS















# **Technical Specification**

#### General

Directive: EMC directive 2004/108/EC Low Voltage Directive 2006/95/EC Safety: EN 60947-4-3:2000 ( 2000-01-12)

+ EN 60947-4-3:2000/A1:2006 (2006-12-08) + EN 60947-4-3:2000/A2:2011 (2011-09-02)

EN 60947-4-3:2000 (2000-01-12) **FMC** emissions:

+ EN 60947-4-3:2000/A1:2006 (2006-12-08)

+ EN 60947-4-3:2000/A2:2011 (2011-09-02)

Class A product

EN 60947-4-3:2000 (2000-01-12) EMC immunity:

EN 60947-4-3:2000/A1:2006 (2006-12-08) EN 60947-4-3:2000/A2:2011 (2011-09-02)

EN60947-1 annex Q category E

Vibration tests: Shock tests: EN60947-1 annex Q category E

Approvals

cUL: UL60947-4-1 and UL60947-1 CE: EN60947-4-3 and EN 0947-1

A certificate of conformity can be provided

on simple request

CCC exempt: Product not listed in catalogue of products

subject to China Compulsory Certification

China RoHS: Restriction of Hazardous Substances compliant

(China only)

Protection: CE: IP20, According to EN60529

UL: Open type

#### Condition of use

Atmosphere: Degree of pollution:

Storage temperature: Operating temperature: Altitude:

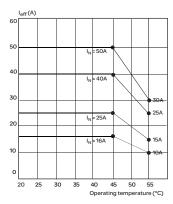
Non-corrosive, non-explosive, non-conductive

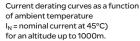
-25°C to 70°C (maximum) 0 to 45°C without derating 1000m maximum at 45°C 2000m maximum at 40°C

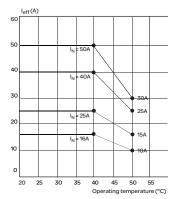
For higher temperature see de-rating curves

below

5% to 95% RH (non-condensing) Humidity limits:







Current derating curves as a function of ambient temperature I<sub>N</sub> = nominal current at 40°C) for an altitude up to 2000m.

#### **Power**

Nominal current: 16 to 50A

Nominal voltage: 100V to 500V (+10%/-15%). Refer to

order code for more details

Frequency: 47Hz to 63Hz

Short circuit protection: High speed fuse (coordination Type 1)

Type of loads: AC51: Pure resistive

Power terminals: Safe cage type, cable size 1.5 to 16mm<sup>2</sup>

tightening torque 2.3Nm (20.4 lb.ln)

Safety earth screw terminal: Cable size 1.5 to to 16mm<sup>2</sup>

tightening torque 2.3Nm (20.4 lb.ln)

#### Control

Supply of electronics: Self powered product Command signal: Logic signal either DC or AC

Polarity insensitive, + and - can be crossed Input:

Command signal indication by green LED

Voltage: Logic dc (LGC): 5 to 32V dc (ON >5V, OFF <2V)

Logic ac (LAC): 30 to 55V ac, (ON >30V, OFF <5V) Logic ac (HAC): 85 to 264V ac, (ON >85V, OFF <10V)

Logic dc (LGC): 10 to 20 mA dc (ON>8mA, OFF <0.5mA) Current

#### Option

Partial load failure:

Detection of an increase in load impedance due

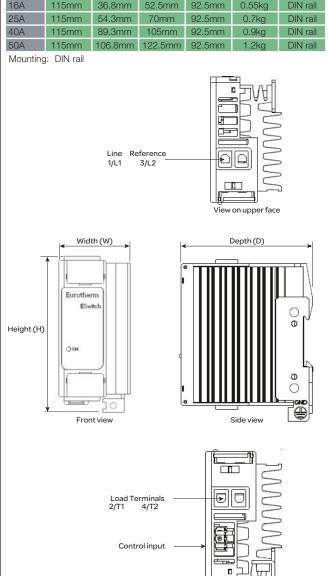
to a failure or a disconnection of one part of the

heating load.

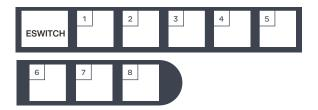
Discrimination: 1 element in 6 for single phase load Indication: Red indicator light (LED) on front fascia



## **Mechnical Details** Height Weight without with PLF PLF 115mm 36.8mm 52.5mm 92.5mm 0.55kg DIN rail 115mm 54.3mm 70mm 92.5mm 0.7kg DIN rail 40A 115mm 89.3mm 105mm 92.5mm 0.9kg DIN rail 1.2kg DIN rail Mounting: DIN rail Line Reference 3/L2 View on upper face Width (W) Depth (D) Eurotherm Φ Height (H) OON



#### **Order Codes**



#### **Basic Product**

ESWITCH Solid state contactor

#### 1 Current

16A	16 amps	
25A	25 amps	
40A	40 amps	
50A	50 amps	

#### Voltage

120V	120 volts
240V	240 volts
500V	500 volts

#### 3 Input Type

LGC	Logic dc input (5-32V dc)
LAC	Low voltage ac (48V ac)
HAC	High voltage ac
	(100-240V ac)

#### Manual Language

ENG	English
FRA	French
GER	German
SPA	Spanish
ITA	Italian

#### 5 Partial Load Failure\*

- PLF IPF	Without partial load failure Relay contact open on alarm Relay contact closed on
	alarm

\* Partial load failure only available with

#### 6 Fuse\*

NOFUSE	Without fuse
FUSE	Fuse without microswitch
MSFUSE	Fuse with microswitch

\* According to the CE regulation it is mandatory to place a high-speed fuse in order to protect the thyristors: Do not use to protect the installation

#### 7 Standard/Special

_	No Special
99	Special

# Special description

#### **Eurotherm Limited**

Faraday Close, Durrington, Worthing, West Sussex, BN13 3PL Phone: +44 (01903) 268500 Fax: +44 (01903) 265982 www.eurotherm.com/worldwide



View on lower face

Scan for local contacts

Eurotherm by Schneider Electric, the Eurotherm logo, Chessell, EurothermSuite, Miniß, Eycon, Eyris, EPower, EPack, nanodac, piccolo, versadac, optivis, Foxboro and Wonderware are trademarks of Schneider Electric, its subsidiaries and affiliates. All other brands may be trademarks of their respective owners.

All rights are strictly reserved. No part of this document may be reproduced, modified, or transmitted in any form by any means, nor may it be stored in a retrieval system other than for the purpose to act as an aid in operating the equipment to which the document relates, without the prior written permission of Eurotherm Limited.

Eurotherm Limited pursues a policy of continuous development and product improvement. The specifications in this document may therefore be changed without notice. The information in this document is given in good faith, but is intended for guidance only.

Eurotherm Limited will accept no responsibility for any losses arising from errors in







March 2015