# **CAST-X 4000**Circulation Heater

With up to 60 kW of power and hazloc-safe designs, CAST-X 4000 fits with many oil & gas processes.



Designed and manufactured by Cast Aluminum Solutions (CAS), CAST-X Circulation Heaters are engineered using the latest thermal modeling and finite element analysis technology. CAST-X heaters feature low-watt-density heating elements cast into aluminum bodies which also contain the helical-coiled stainless steel flowpath tubes.

The media is sequestered in these tubes, never touching the heating elements: a critical safety benefit, especially when heating explosive or sensitive media. All CAST-X units are capable of heating liquids and gases alike.

CAST-X heaters are self-draining, for safety and cleanliness. With compact, non-welded bodies, plus NEMA & ATEX enclosures, CAST-X units are small-footprint, high-output heaters that meet the needs of high-purity processes, flammable operations, and your most critical heating applications.

### APPLICATIONS:

- · Distillation of Fuel Oils
- Oil and Water Separation
- Fuel Oil Preheating for Burners and Boilers
- Heating for Food and Beverage Applications
- Steam Generation and Superheating
- Fuel and Oil Heating for Test Stands
- Dry Gas Seal Applications
- Methanol to Olefin Conversion



#### **SPECIFICATIONS:**

- Power:
  - 12.5 kW Total to 60 kW Total
  - Voltage Range: 208 480 V
  - Max Line Current: 50 A per circuit
- Tubing:
  - 1.0" OD (25.4 mm)
  - .083" Wall (2.1 mm)
  - Overall Process Tube Length: 212" (5384 mm) each
  - 316L Stainless Steel (standard)
  - Inconel (optional upgrade)
  - Passivated or Electro-Polished (optional upgrades)
- Max Pressure: 3100 psi (213 bar)
- Enclosures:
  - NEMA 4 (moisture-resistant)
  - NEMA 7 / ATEX (explosion-proof)
- Max Working Temperatures:
  - NEMA 4 (moisture-resistant): 572°F (300°C)
  - NEMA 7 / ATEX (explosion-proof): 662°F (350°C)

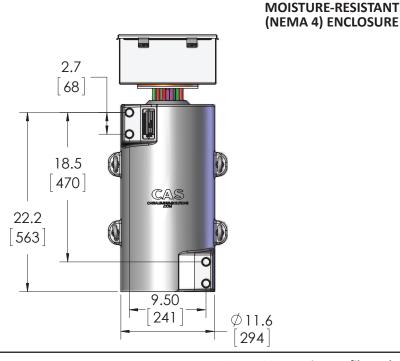
Published temperatures are for housing at 12 o'clock position; higher temps may be possible at 6 o'clock position. See factory for details.

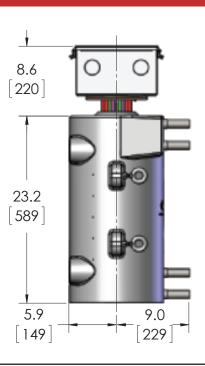
- Sensors:
  - K or J Type Thermocouples Standard
  - RTD (resistance temperature detector)
- Available Accessories:
  - Insulating Jackets
  - Compression Fittings

#### **FEATURES & BENEFITS:**

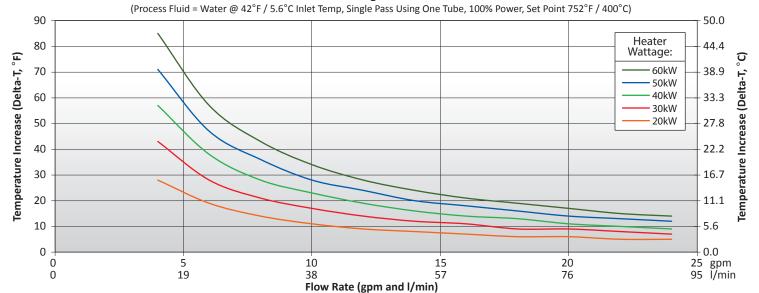
- SS 316L Fluid Path is Separate from Heating Elements (allows safe heating of sensitive materials and prevents contamination)
- Extremely Powerful for Its Size
- Self-Draining (reduces fumes, increases safety)
- Robust Cast-In Construction (for long heater life)
- Wide Application Compatibility (including high pressure)
- Operable in Single-Tube or Dual-Tube Mode
- Dual Tube Mode Can Run in Series or Parallel

# CAST-X 4000 Circulation Heater

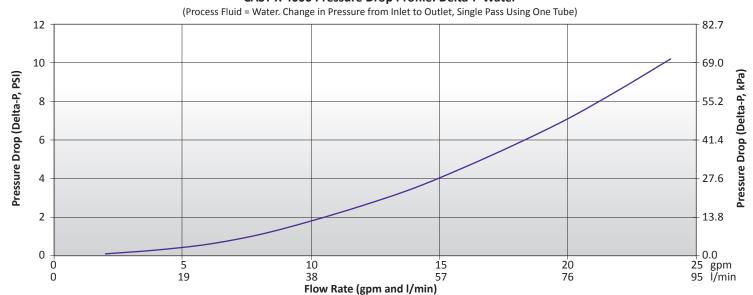




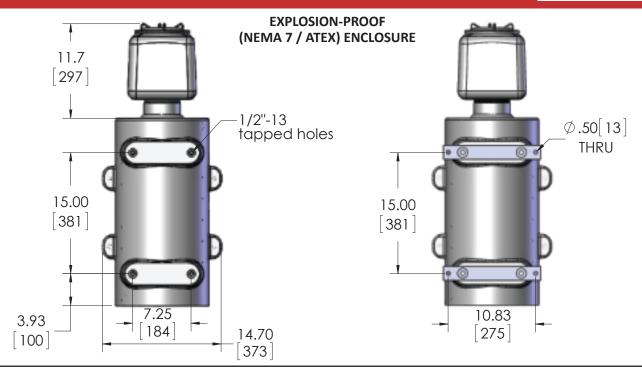
#### CAST-X 4000 Heating Profile: Delta-T Water



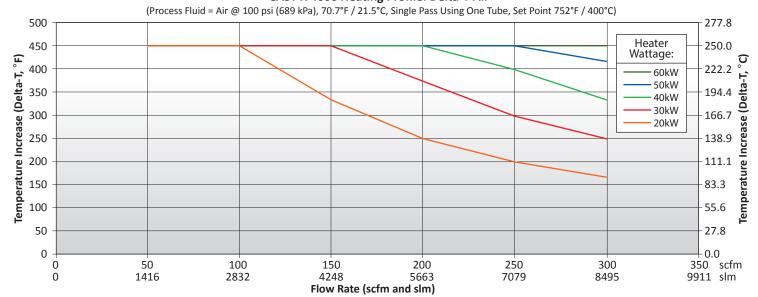
#### CAST-X 4000 Pressure Drop Profile: Delta-P Water



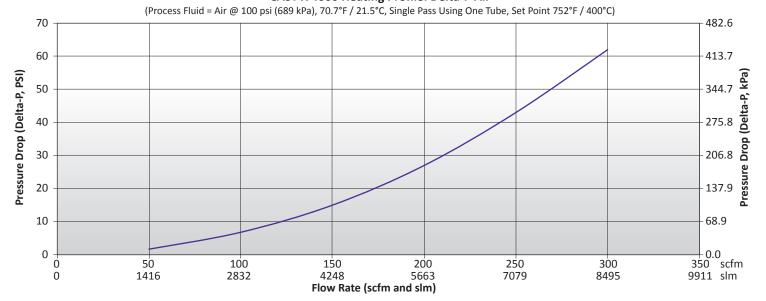




#### CAST-X 4000 Heating Profile: Delta-T Air







## **CAST-X 4000** Circulation Heater

Engineering Expertise • Speed to Market • Operational Excellence

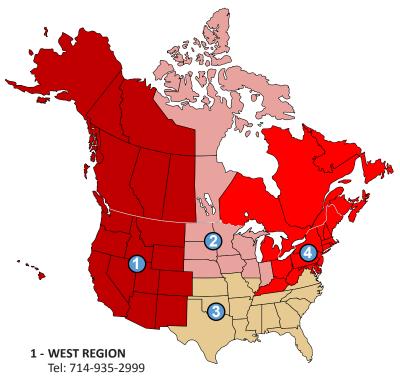
Cast Aluminum Solutions (CAS) manufactures the CAST-X line of circulation heaters, plus a broad range of heating, cooling, and non-thermal components. We are relied upon by OEMs and end-users alike throughout the semiconductor, medical device, aerospace, industrial gas, fluid-handling, food equipment, and energy markets.

Our multi-discipline team of engineers and technicians works closely with customers to develop practical solutions to complex process challenges. We utilize industry standard applications such as Finite Element Analysis (FEA), SolidWorks® 3-D CAD technology, and a range of structural analysis & thermal modeling tools.

CAS is an ISO 9001 Certified company with a fully-equipped R&D facility. Testing capabilities include X-Ray, ultrasound, helium leak, and infra-red technology, plus the latest coordinate measuring machines (CMM). Our in-house casting facility utilizes a permanent mold low-pressure casting process which reliably produces low-porosity, high-quality aluminum products. We offer an array of precision CNC machining options, finishing options such as electroless nickel plating, Teflon® coatings, clear-coat and hard-coat anodizing, plus high-value-added testing and inspection services.

Headquartered in Batavia, Illinois (just outside Chicago) we serve customers worldwide. See the below map to locate a Sales Engineer, or contact CAS directly. We look forward to working with you.

With offices worldwide, the CAS Team of knowledgeable and experienced representatives is ready to assist with your project.



2 - MIDWEST REGION

Chicago Tel: 847-458-1500 Minneapolis Tel: 952-892-9222

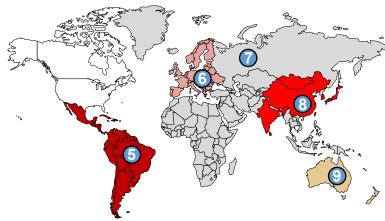
**3 - SOUTH REGION** Tel: 678-951-8120

**4 - NORTHEAST REGION** Tel: 513-398-5500 **ENERGY PROCESS DIVISION** 

Tel: 866-948-1708

**SEMICONDUCTOR DIVISION** 

Tel: 408-754-3370



5 - MEXICO, CENTRAL and SOUTH AMERICA

Tel: +52 442-256-2200

6 - EUROPE France

Tel: +33 (0) 1-41-32-79-70

Germany

Tel: +49 7253-9400-0

Italy

Tel: +39 02-458-8841

Spain

Tel: +34 91-675-1292

**United Kingdom** 

Tel: +44 115-964-0777

7 - RUSSIA, AFRICA & MIDDLE-EAST

Tel: +1 630-879-2696

8 - ASIA China Tel: +86 21-3532-8532

**Japan** Tel: +81 3-3518-6630

Korea

Tel: +82 2-2169-2600

**Taiwan** 

Tel: +866 7-288-5168

India

Tel: +91 40-666-12700

9 - AUSTRALIA & NZ

Tel: +61 3-9335-6449



Heater Power —					
	BX40- <b>A</b>	BO	) C 0-E F	= 0	0
Base Circulation He Enclosure ————————————————————————————————————	eater_				
Thermocouples —				1	
Fittings ———					

#### Building a CAST-X 4000 Part Number

Use the graphs below to build your CAST-X 4000. Assigning numbers for sections AE, B, C, F, and G.

For Heater Wattage, make selections in position A and E. The characters after C and G will always be "0" (zero).

For assistance, contact CAS directly.

VOLTAGE, POWER, CIRCUIT TYPE				
Volts refers to line volts $(V_L)$ . Amps refers to line current $(I_L)$ .				
Sections "A" and "E"	Circuit Type	Volts (V)	Watts (kW)	Amps (A) (per circuit)
1 1		415	20	27.9
	ONE WYE CIRCUT	400	18.6	26.9
		380	16.8	25.5
		415	40	27.9
1 2	TWO WYE CIRCUITS	400	37.2	26.9
		380	33.6	25.5
		415	60	27.9
1 3	THREE WYE CIRCUITS	400	55.8	26.9
		380	50.4	25.5
		240	20.1	48.3
1 4	ONE DELTA CIRCUIT	230	18.5	46.3
1 4	ONE DELIA CIRCUIT	220	16.9	44.3
		208	15.1	41.9
		240	40	48.3
4 -	TWO DELTA CIRCUITS	230	36.9	46.3
1 5	TWO DELIA CIRCUITS	220	33.8	44.3
		208	30.2	41.9
		240	60.3	48.3
1 6	THREE DELTA CIRCUITS	230	55.4	46.3
1 0		220	50.6	44.3
		208	45.3	41.9
1 7	UN-WIRED WITH 8.6 Ω INDIVIDUAL HEATERS	N/A	N/A	N/A
2 1	ONE WYE CIRCUT	480	6.7	8
2 2	TWO WYE CIRCUITS	480	13.4	8
2 3	THREE WYE CIRCUITS	480	20	8
	ONE DELTA CIRCUIT	480	20	24.1
0 4		415	15	20.8
2 4		400	13.9	20.1
		380	12.6	19.1
		480	40.1	24.1
0.5	TWO DELTA CIRCUITS	415	30	20.8
2 5		400	27.8	20.1
		380	25.1	19.1
2.6	THREE DELTA CIRCUITS	480	60.1	24.1
		415	44.9	20.8
2 6		400	41.7	20.1
		380	37.7	19.1
2 7	UN-WIRED WITH 34.5 Ω INDIVIDUAL HEATERS	N/A	N/A	N/A



NEMA 4 ENCLOSURE



NEMA 7 / ATEX ENCLOSURE

ENCLOSURES		
If you select "3" (RTD option), remember to select "5" on Thermocouple section		
Section "B"	Description	
1	NEMA 4	
2	NEMA 7 / ATEX	
3	NEMA 7 / ATEX WITH RTDs (RESISTANCE TEMPERATURE DETECTORS)	

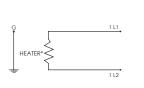
TUBING		
Option "2" is the standard option (2 stainless steel tubes)		
Section "C"	Description	Number of Tubes
1	316L STAINLESS STEEL TUBE	1
2	316L STAINLESS STEEL TUBES	2

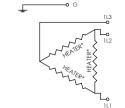
THERMOCOUPLES		
If you select "5" (RTD option), remember to select "3" on Enclosure section		
Section "F"	Thermocouple Type	Thermocouple Qty.
1	J-TYPE	1
2	J-TYPE	2
3	K-TYPE	1
4	K-TYPE	2
5	RTDs (RESISTANCE TEMPERATURE DETECTORS)	2

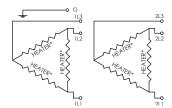
FITTINGS		
		,
Section "G"	Description	Fitting Qty.
0	NO FITTING	0
2	SWAGELOK® COMPRESSION UNION SS-1610-6 (SHIPPED LOOSE)	2

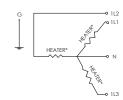
ACCESSORIES		
These PNs are totally separate from the PNs for the heater		
Part Number	Component	
307-0-23-1	INSULATION JACKET, MAXIMUM TEMPERATURE 986°F (530°C)	
39-125-1-1	METRIC MOUNTING BARS (2): BOLT TO HEATER BODY & FEATURE 13MM THRU HOLES FOR MOUNTING (ON 275 MM CENTERS)	

CUSTOM DESIGNS & COMPONENTS		
CAS offers several options for special tubes, sensors, and finishes. Please call a CAS Representative for a quote.		
Options		
INCONEL, MONEL OR HASTELLOY TUBES	THICK WALL TUBES	
ELECTRO-POLISHED OR PASSIVATED TUBES	NPT FITTINGS	







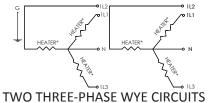


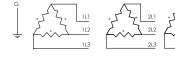
SINGLE PHASE CIRCUIT

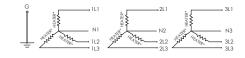
THREE-PHASE DELTA CIRCUIT

TWO THREE-PHASE DELTA CIRCUITS

THREE-PHASE WYE CIRCUIT







THREE THREE-PHASE DELTA CIRCUITS

THREE THREE-PHASE WYE CIRCUITS

#### CAST-X 4000 Available Circuit Types

The CAST-X 4000 is manufactured with these types of circuit configurations.

\*Wiring schematic only shows heater elements. Refer to I&M Manual for further details on wiring of snap-action switches (if applicable).

#### Need Help with Part Numbers or Engineering Calculations?

One of the key advantages of working with CAS is the accessibility of our team and ability to offer assistance. The CAS Team is ready and available to help work through part number configurations, provide engineering advice, and ensure customers purchase the heater most appropriate for their particular application.

Our mission is developing solutions, from concept to reality. So feel free to contact the CAS Team directly:



Main Tel: 630-879-2696 Toll-Free: 888-367-3992 Sales@CastAluminumSolutions.com www.CastAluminumSolutions.com