



Three-Phase Power Quality Analyzer









PowerPad® III Model 8336

SD card for trend data storage and additional memory for: up to 50 snapshots, 210 captured transients/ inrush and 10,000 alarm events





Five voltage and four current input terminals

► SPECIFICATIONS

MODEL	0220					
MODEL	8336					
Input Terminals	5 voltage / 4 current					
Inputs	4 voltage / 4 current					
Voltage (TRMS AC+DC)	2 to 1000V					
Voltage Ratio	up to 500kV					
Current (TRMS AC+DC)	MN93: 500mA to 200Aac; MN193: 0.005 to 100Aac					
	SR193 Clamp: 1A to 1000Aac					
	AmpFlex® or MA193 Clamps: 100mA to 10000Aac					
	MR193 Clamp: 1A to 1300Aac/DC					
	SL261 Clamp: 50mA to 100Aac/dc					
	J93: 50 to 3500Aac/bc					
F (11-)	Current Ratio: up to 60kV					
Frequency (Hz)	40 to 69Hz					
Distribution Systems	1P 2W, 1P 3W, 2P 2W, 2P 3W, 2P 4W, 3P 3W, 3P 4W and 3p 5W, 2 ½ Element & Aron meters					
Power Values	W, VA, var, VAD, PF, DPF, cos φ, tan φ					
Energy Values	Wh, varh, VAh, VADh					
Harmonics	1st to 50th, Direction, Sequence; THD: 0 to 50, phase					
Transients	up to 210					
Flicker (Pst & Plt)	Yes					
Inrush Mode	Yes, >10 min					
Unbalance	Yes					
Recording	Yes					
Alarm Mode	40 types; 10,000 recorded					
Peak	Yes					
Phasor Display	Automatic					
Display	Color 1/4 VGA TFT screen (320 x 240) diagonal 148mm					
Snapshots	50					
Electrical Safety	IEC 61010, 1000V CAT III / 600V CAT IV					
Protection	IP53					
Languages	more than 27					
Communication Interface	USB					
Battery Life	>13 hrs, 25 hrs in Record Mode					
Power Supply	9.6V NiMH rechargeable battery pack (included) External AC supply: 110/230Vac ±10% (50/60Hz)					
Dimensions / Weight	9.8 x 7.8 x 2.6" (240 x 180 x 55mm) / 4.3 lbs (1.95kg)					













▶ PRODUCT INCLUDES

8336 Kit

Four current probes, five black 10 ft voltage leads, five black alligator clips, twelve color-coded input ID markers, USB cable, NiMH battery, 110/240V power adapter with US power cord, large classic tool bag, soft carrying pouch, quick start user guide, and USB stick supplied with product user manual and DataView® software.



►OPTIONAL ACCESSORIES

AmpFlex® 193 flexible current probe (6500A) Color-coded, 24", rated 600V CAT IV



MN193 current probe (5A/100A) Color-coded, rated 600V CAT III







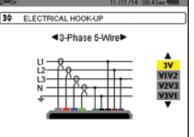
PowerPad® III Model 8336

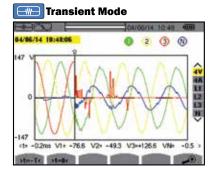
Large Color Functional Displays

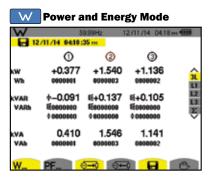
▶ FEATURES

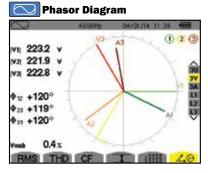
- Measurement of TRMS voltages up to 1000Vrms AC/DC for two-, three-, four- or five-wire systems
- Measurement of TRMS currents up to 10,000Arms (sensor dependent)
- Direct measurement of neutral current & voltage
- Frequency measurement (40 to 69Hz systems)
- Record and display trend data as fast as once per second for one month for up to 41 variables
- Transient detection on all V and I inputs (up to 210)
- Selectable PT and CT ratios
- Inrush current measurement
- Calculation of Crest Factors for V and A
- Calculation of the K-Factor for transformers
- Calculation of short-term and long-term flicker
- Calculation of the Three-Phase voltage unbalance
- Harmonic measurements (referenced to the fundamental or RMS value) for voltage, current or power, up to 50th harmonic
- Displays of harmonic sequencing and direction and calculation of overall harmonics
- Real-time display of Phasor diagrams including values and phase angles
- Monitors the average value of any parameter, calculated for a period from 1 sec to 2 hrs
- Measurement of active, reactive and apparent power per phase and their respective sum total
- Calculation of power factor, displacement power factor and tangent factor
- Recording, time stamping and characterization of disturbance (swells, sags and interruptions, exceedence of power and harmonic thresholds)
- 2GB internal Trend Recording memory; Alarm, Photo and Transient Inrush memories are separate
- Measurement of energy VAh, varh, Wh & VADh
- The Max and Min RMS measurements are calculated every half-period
- Includes FREE DataView® software for configuring data storage, real-time display, analysis and report generation
- 65µs/sample trend recording

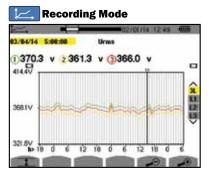


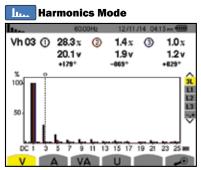








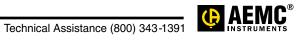




CATALOG NO.	DESCRIPTION
2136.30	PowerPad® III Model 8336 (no probes)
2136.31	PowerPad® III Model 8336 w/4 193-24-BK Sensors
2136.32	PowerPad® III Model 8336 w/4 MN193-BK Probes
Accessories (Optiona	1)
2133.73	Extra Large Classic Tool Bag
2140.15	Replacement – Soft Carrying Pouch
2140.19	Replacement – Battery 9.6V NiMH
2140.28	AC Current Probe Model MR193-BK
2140.32	AC Current Probe Model MN93-BK
2140.33	AC Current Probe Model SR193-BK
2140.34	AmpFlex® Sensor 24" Model 193-24-BK
2140.35	AmpFlex® Sensor 36" Model 193-36-BK
2140.36	AC Current Probe Model MN193-BK
2140.43	Replacement – Set of 5, 10 ft (3m) black leads w/5 black alligator clips
2140.44	Lead, 1 10 ft (3m) black lead w/black alligator clip
2140.45	Replacement – Set of 12, Color-coded Input ID Markers
2140.46	Replacement – 5 ft USB Cable
2140.48	MiniFlex® Sensor 10" Model MA193-10-BK
2140.49	AC/DC Current Probe Model J93-BK
2140.50	MiniFlex® Sensor 14" Model MA193-14-BK

SENSOR TYPE	CURRENT RANGE	ACCURACY (TYPICAL)	TYPICAL ERROR On Φ at 50/60HZ	MAX CONDUCTOR SIZE	USED WITH MODEL	LIMITED RANGE IF USED WITH MODEL	CATALOG NUMBER
MiniFlex® MA193-BK *		±1%	0°	2.75" (70mm)	PEL 102 PEL 103 PEL 105 8333 8336	8220 8230 8435	2140.48 (10" sensor)
10" or 14" sensor	100mA to 3000Aac						2140.50 (14" sensor)
MR193-BK Battery operated	1 to 1000Aac 1 to 1300Adc	±2.5%	-0.80°	1.6" (41mm)	8220 8230 PEL 102 PEL 103 PEL 105 8333 8336 8435	N/A	2140.28
SR193-BK	1 to 1200Aac	±0.3%	0.2°	2.05" (52mm)	8220 8230 PEL 102 PEL 103 PEL 105 8333 8336 8435	N/A	2140.33
AmpFlex® 193-BK *	100 1 10.0001	±1%	0°	7.64" (190mm) or	PEL 102 PEL 103 PEL 105	8220 8230 8435	2140.34 (24" sensor)
24" or 36" sensor	100mA to 12,000Aac	±170	Ü	11.46" (290mm)	8333 8336		2140.35 (36" sensor)
AmpFlex® A196 24" sensor IP67	10 to 10,000Aac	±2%	0°	5.73" (145mm)	PEL 105 8435	N/A	2140.75 (24" sensor)

 $[\]mbox{\ensuremath{^{\star}}}$ Maximum current reduced by a factor of 2 for 400Hz fundamental frequency.



SENSOR TYPE	CURRENT RANGE		ACCURACY (TYPICAL)	TYPICAL ERROR ON Ф AT 50/60HZ	MAX CONDUCTOR SIZE	USED WITH MODEL	LIMITED RANGE IF USED WITH MODEL	CATALOG NUMBER
MN93-BK	0.5 to 240Aac		±1%	0.8°	0.78" (20mm)	PEL 102 PEL 103 PEL 105 8333 8336 8435	8220 8230	2140.32
MN193-BK	100A	200mA to 120Aac	±1%	0.75°	0.78" (20mm)	8220 8230 PEL 102 PEL 103 PEL 105 8333 8336 8435	N/A	2140.36
	5A	5mA to 6Aac	±1%	1.7°				
SL261 **	100A	5 to 100Aac/dc	±4%	±0.5°	0.46"	8220 8230 PEL 102 PEL 103	N/A	1201.51
Battery operated	10A	50mA to 10Aac/dc	±3%	±1°	(11.8mm)	PEL 105 8333 8336 8435		
J93 Battery operated	50 to 3500Aac 50 to 5000Adc		±1%	±1°	2.83" (72mm) Busbar: 5 x 1.69" (127 x 43mm)	PEL 102 PEL 103 PEL 105 8333 8336 8435	N/A	2140.49

Note: Refer to the Power Meter's product user manual for complete specifications.

All current sensors can be used with the Models 8435 and PEL 105. However, only the A196 flexible sensors are waterproof.

** AC/DC Current Probe BNC Adapter for Model SL261 only Catalog #2140.40

CATALOG NO.	DESCRIPTION
1201.51	AC/DC Current Probe Model SL261 (BNC)
2140.37	Adapter – US 110V Power Adapter (eliminates need for batteries) 8220 & 8230 only
2140.28	AC/DC Current Probe Model MR193-BK
2140.32	AC Current Probe Model MN93-BK
2140.33	AC Current Probe Model SR193-BK
2140.34	AmpFlex® Sensor 24" Model 193-24-BK
2140.35	AmpFlex® Sensor 36" Model 193-36-BK
2140.36	AC Current Probe Model MN193-BK
2140.48	MiniFlex® Sensor 10" Model MA193-10-BK
2140.49	AC/DC Current Probe Model J93-BK
2140.50	MiniFlex® Sensor 14" Model MA193-14-BK
2140.75	AmpFlex® Sensor 24" (waterproof - IP67) Model A196-24-BK



DataView®

Data Analysis and Reporting Software

Configure all functions of the Power & Energy Loggers



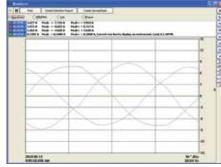
- Display and analyze real-time data on your PC
- · Configure functions and parameters from your PC
- · Customize views, templates and reports to your exact needs
- Create and store a complete library of configurations that can be uploaded as needed
- Zoom in and out and pan through sections of the graph to analyze the data
- Download, display and analyze recorded data
- Display waveforms, trend graphs, harmonic spectrums, text summaries, transients, event logs and stored alarms
- Print reports using standard or custom templates you design
- Free updates are available on our website www.aemc.com



Typical DataView® Functional, Digital & Graphical Displays



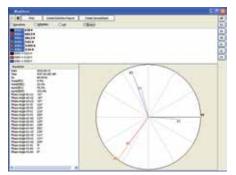
Clear and easy setup of all functions from one tabbed dialog box.



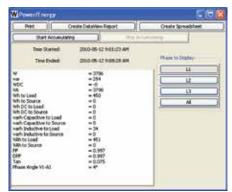
Display real-time waveforms by phase, parameter or total.



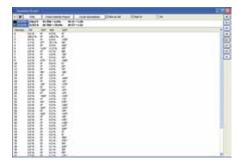
Display all harmonics from 1st to 50th in bargraph form for voltage, current and power.



Display real-time Phasor diagrams.
Includes unbalance for both voltage and current.



Display power and energy parameters – both instantaneous and total.



Display harmonics in a text table from harmonic 0 (DC) through the 50^{th} .

