

GROUND RESISTANCE TESTERS Clamp-On



Models 6416 & 6417



Provides high safety level with new ground voltage indication feature



► SPECIFICATIONS



MODELS	6416 & 6417			
ELECTRICAL				
Ground Resistance	Measurement Range	Resolution	Accuracy (% of Reading)	
Auto-Ranging 1 to 199Ω	0.010 to 0.099Ω	0.001Ω	$\pm 1.5\% \pm 0.01\Omega$	
	0.10 to 0.99Ω	0.01Ω	$\pm 1.5\% \pm 0.02\Omega$	
	1.0 to 49.9Ω	0.1Ω	$\pm 1.5\% \pm 0.1\Omega$	
	50.0 to 99.5Ω	0.5Ω	±2% ±0.5Ω	
	100 to 199Ω	1Ω	±3% ±1Ω	
	200 to 395Ω	5Ω	±5% ±5Ω	
	400 to 590Ω	10Ω	±10% ±10Ω	
	600 to 1150Ω	50Ω	20% approx	
	1200 to 1500 Ω	50Ω	25% approx	
Current Measurement Auto-Ranging 1mA to 40A	0.200 to 0.999mA	1µA	±2% ±50μA	
	1.000 to 2.990mA 3.00 to 9.99mA	10μΑ	±2% ±50μA	
	10.00 to 29.90mA 30.0 to 99.9mA	100μΑ	±2% ±100μA	
	100.0 to 299.0mA 0.300 to 0.990A	1mA	±2% ±1mA	
	1.000 to 2.990A 3.00 to 39.99A	10mA	±2% ±10mA	
Selectable Measurement Frequency	50, 60, 128 or 2083Hz			
Current Measurement Frequency	47 to 800Hz			
Inductance Measurement	10 to 100μΗ; 100 to 500μΗ			
Current Overload	OL displayed above 39.99Arms			
Communication	Bluetooth	connection (Mo	odel 6417 only)	
Power Source	Battery life:		es or 4 NiMH batteries; 1440 30-second approx.	

► PRODUCT INCLUDES

Model 6416 includes a hard carrying case, calibration loop, four 1.5V AA batteries, ground workbook and user

Model 6417 also includes a Bluetooth USB adapter, quick start guide, and a USB stick with DataView® software, ground workbook and user manual.






















▶ FEATURES

- Ground voltage indication (warns of possible unsafe conditions)
- Large multi-function bright yellow organic LED display (OLED)
- Selectable test frequency (improves accuracy in inductive environments)
- Clamping diameter of 35mm with large jaw design
- Storage of measurements (Ω and/or A, with time-stamping) Model 6416: up to 300 measurements stored Model 6417: up to 2000 measurements stored
- · View stored measurements on the OLED display or via Bluetooth (Class 2 communicates up to 30 ft) to a PC or the Android™ based mobile application (Model 6417)
- Auto Power OFF function
- Alarm function with adjustable set point and buzzer for quick field checks for volts, amps and ohms
- Rugged Lexan® head and body construction resists breakage
- Alarm settings and stored memory information saved during shutdown
- Includes DataView® software for data storage, real-time display, analysis, report generation and system configuration (Model 6417)
- Noise icon and buzzer alert user to presence of dangerous voltage and current levels
- Designed to EN 61010-1, 600V CAT IV safety standards



Models 6416 & 6417

Functional Displays



Measurement Results



Displays the leakage current and loop impedance at the test frequency

Ground Voltage



Indicates voltage potential at the point of measurement

Memory Recall Mode



Measurement storage date-time screen

Current Disturbance



Indicates that the current is greater than 10A

Alarm



Indicates voltage/current alarm threshold along with the direction of impedance

Impedance Over Range



Indicates that the impedance is greater than 1500 Ω

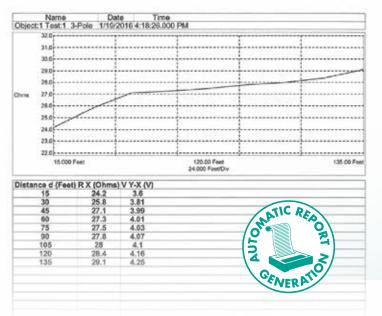
CATALOG NO.	DESCI	RIPTION
2141.01	Ground	d Resistance Tester Model 6416 (Clamp-On, Alarm, Memory)
2141.02	Ground	d Resistance Tester Model 6417 (Clamp-On, <i>Bluetooth</i> , Alarm, Memory)
	_	



Data View®

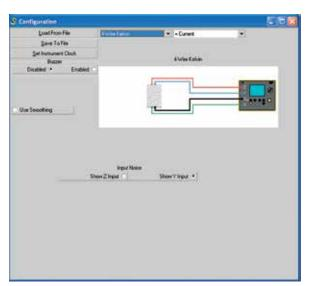
Data Analysis and Reporting Software for Ground Testers





Configure all functions of the Models 6417, 6471 & 6472

- Run tests and analyze real-time data from your PC
- Configure all test functions and parameters from your PC
- Customize views, templates and reports to your exact needs
- Display Fall-of-Potential plots, tabular listings of test results, resistance vs. frequency plots, soil resistivity and bonding tests (Models 6471 & 6472)
- Print reports using standard or custom templates you design
- Free updates are available on our website www.aemc.com



DataView® software provides a convenient way to configure and control ground resistance tests from your computer. Through the use of clear and easy-to-use tabbed dialog boxes, all ground tester functions can be configured and tests can be initiated. Results can be displayed in real-time and stored in your PC. Reports may be printed along with the operator's comments and analysis.

