GROUND RESISTANCE TESTERS Digital Tester

Models 4620 & 4630

Both models will perform over 2000 measurements for the 15 second tests between recharging or battery replacement

► SPECIFICATIONS

MODELS	4620		4630		
ELECTRICAL					
Range	20Ω	200Ω		2000Ω	
Measurement Range	0.00 to 19.99Ω	20.0 to 199.9 Ω		200 to 1999 Ω	
Resolution	10mΩ	100mΩ		1Ω	
Open Voltage	≤42V peak	≤42V peak		≤42V peak	
Resistance Measurement Frequency	128Hz square wave	128Hz square wave		128Hz square wave	
Test Current	10mA	1mA		0.1mA	
Accuracy	2% of Reading ± 1ct	2% of Reading ± 1ct		5% of Reading ± 3cts	
Auxiliary Electrode Influence Max Res. in Current Circuit Max Res. in Voltage Circuit	3kΩ 50kΩ	30kΩ 50kΩ		50kΩ 50kΩ	
Response Time	Approximately four to eight seconds for a stabilized measurement				
Withstanding Voltage	250Vac or 100Vdc				
Power Source	Eight C cell batteries Alkaline recomm			geable 9.6V, 3.5 Ah	
Battery Life	>2000 15-second measurements; L0 BAT indication on LCD				
Fuse Protection	0.1A, >250V, 0.25 x 1.25"; 30kA Interrupt Capacity				

PRODUCT INCLUDES

User manual and USB stick supplied with ground tester workbook.





FEATURES

- Measures soil resistivity (4-Point)
- Measures ground resistance (2- and 3-Point) Fall-of-Potential method
- Step voltage tests and touch potential measurements
- Auto-Ranging: automatically selects the optimum resistance range and test current
- Designed to reject high levels of noise and interference
- Extremely simple to operate: connect - press - hold - read
- LED on faceplate informs operator of high input noise, high auxiliary rod resistance and fault connections
- Large easy-to-read backlit display
- Battery powered (Model 4620)
- AC powered with rechargeable NiMH battery pack (Model 4630)
- Rugged dustproof and rainproof field case
- Can also be used for continuity tests on bonding
- Color-coded terminals

2130.43	Ground Resistance Tester Model 4620 (Digital, 4-Point, Battery Powered)	
2130.44	Ground Resistance Tester Model 4630 (Digital, 4-Point, Rechargeable Battery)	
2135.19	Ground Resistance Tester Model 4620 Kit – 150 ft (Model 4620 and Catalog #2135.35)	
2135.20	Ground Resistance Tester Model 4620 Kit – 300 ft (Model 4620 and Catalog #2135.36)	
2135.21	Ground Resistance Tester Model 4620 Kit – 500 ft (Model 4620 and Catalog #2135.37)	
2135.22	Ground Resistance Tester Model 4630 Kit – 150 ft (Model 4630 and Catalog #2135.35)	
2135.23	Ground Resistance Tester Model 4630 Kit – 300 ft (Model 4630 and Catalog #2135.36)	
2135.24	Ground Resistance Tester Model 4630 Kit – 500 ft (Model 4630 and Catalog #2135.37)	
Accessories (O	Optional)	
2130.60	Tape Measure (100 ft)	
2135.35	Test Kit for 3-Point Testing – 150 ft	
2135.36	Test Kit for 4-Point Testing – 300 ft	
2135.37	Test Kit for 4-Point Testing – 500 ft	
2135.38	Ground Test Kit for 3-Point Testing (Supplemental for 4-Point testing – includes two 100 ft color-coded leads, one 30 ft lead (green), two 14.5" T-shaped auxiliary ground electrodes and soft carrying bag)	
2130.59	Calibration Checker – 25 Ω for Models 3620, 3640, 4500, 4610, 4620 and 4630	

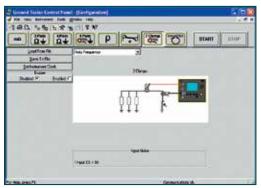


CATALOG NO.

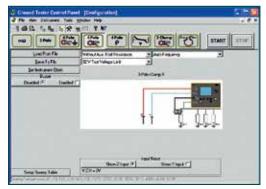
DESCRIPTION

Typical DataView® Functional Displays

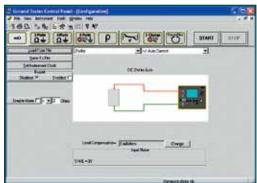
2 Clamp Method Setup



Selective 3-Point Testing of Multiple Rods



Bonding



► OPTIONAL KITS

150 ft Kit

Catalog #2135.35 Test Kit for 3-Point testing includes carrying bag, two 150 ft

color-coded leads on spools (red/blue), two 5 ft color-coded leads (red/blue), one 30 ft lead (green), two 14.5" T-shaped auxiliary ground electrodes, one set of five spaded lugs and 100 ft tape measure.

300 ft Kit

Catalog #2135.36 Test Kit for 4-Point testing includes carrying bag, two 300

ft color-coded leads on spools (red/blue), two 5 ft color-coded leads (red/blue), two 100 ft color-coded leads (green and black), four 14.5" T-shaped auxiliary ground electrodes, one set of five spaded lugs and 100 ft tape measure.



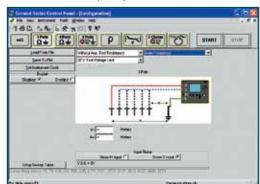


Catalog #2135.37 Test Kit for 4-Point testing includes carrying bag, two 500 ft color-coded leads on spools (red/blue), two 5 ft color-coded leads

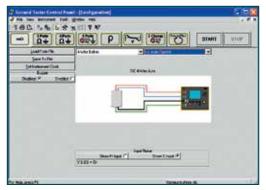
(red/blue), two 100 ft color-coded leads (green and black), one 30 ft lead (green), four 14.5" T-shaped auxiliary ground electrodes, one set of five spaded lugs and 100 ft tape measure.



Fall-of-Potential, Step-Touch Potential



4-Point Bonding For Very Low Resistance



Soil Resistivity

