Signet 2839-1V(D) to 2842-1V(D) PVDF Conductivity Electrodes





The Signet 2839-1V(D) to 2842-1V(D) Conductivity/ Resistivity Electrodes are available in four cell constants from 0.01 to 10.0 cm⁻¹, and are suitable for a wide variety of applications from high purity water quality monitoring to weak acids and bases. 316 SS electrode surface finishes are controlled in a precision bead blasting operation to ensure measurement accuracy and repeatability.

The PVDF insulator and process connections are injection over-molded to minimize variance between electrodes. Double threaded connections in either ¾ in. NPT or ISO 7/1-R 3/4 enable quick and easy installation in submersible or in-line configurations. Transmitter integral mounting kit and junction boxes are available as accessories.

A Certificate of Calibration is included with all 28391-V(D) to 2842-1V(D) Conductivity/Resistivity Electrodes. The electrodes are calibrated to meet \pm 2% accuracy. Electrodes can be shipped back to the GF Signet factory for recertification.

Features

- ± 2% accuracy Custom calibration certificate provided
- Dual-threaded
- Compact electrode length for easy in-line installation in small pipe sizes
- Triple orifice flow-through design reduces clogging and bubble entrapment
- 316 SS electrodes with injection molded PVDF process connections and insulators
- Meets USP requirements



Applications

- Water Treatment & Water Quality Monitoring
- Reverse Osmosis
- Deionization
- Cooling Tower and Boiler Protection
- Distillation
- Desalination
- Demineralizer
- Semiconductor
- Aquatic Animal Life Support Systems

Specifications

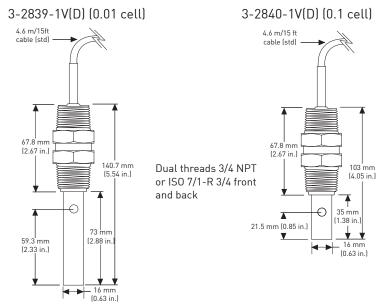
General						
Operating Rar	nge					
	2839	0.055 to 100 μS	0.02 to 50 ppm	18.2 MΩ to 10 KΩ		
	2840	1 to 1,000 μS	0.5 to 500 ppm	1 MΩ to 1 KΩ		
	2841	10 to 10,000 μS	5 to 5,000 ppm			
	2842	100 to 200,000 μS	50 to 100,000 ppm			
Cell Constant Accuracy		\pm 2%. When the information provided on the certificate of calibration is entered into the transmitter/controller. \pm 5% when entered as a standard cell constant				
Dual-Threaded Process Connection		-1V versions: ¾ in. NPT				
		-1VD versions: ISO 7/1-R 3/4				
Cable Length (use for the 2839, 40,41 and 42)	standard	4.6 m (15 ft)				
	maximum	30 m (100 ft) all sensors when used with the 9900				
	0.01 cells	4.6 m (15 ft) used with 8850, 8860, and 2850*				
Temperature Element		PT1000				
Temp. Respon	ise, τ					
	0.01 cell	5 sec.				
	0.10 cell	10 sec.				
	1.0 cell	20 sec.				
	10.0 cell	30 sec.				
Temperature /	Accuracy	±0.5 °C	±0.9 °F			
Wetted Mater	ials					
Internal 0-ring (2841 and 2842)		FPM				
Insulator Material		PVDF				
Electrode Material		316 SS				
Threaded Process Connection		PVDF				
Max. Tempera	ature/Pressure Rati	ng				
		131 °C @ 2.76 bar	268 °F @ 40 psi	268 °F @ 40 psi		
Storage Temperature		-20 °C to 131 °C	-4 °F to 268 °F	-4 °F to 268 °F		
Shipping Weig	ght					
2839		0.34 kg	0.74 lb	0.74 lb		
2840, 2841, 2842		0.30 kg	0.66 lb	0.66 lb		
Standards and	d Approvals					
		RoHS compliant				
		China RoHS				
			9001 for Quality and ISO 14 cupational Health and Safet	001 for Environmental Managemen y		

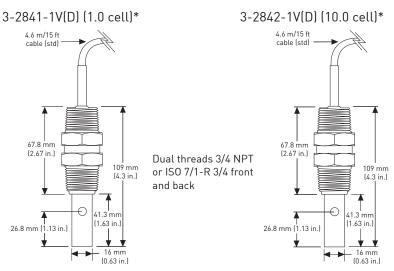
^{* 2850} cable length 4.6 m (15 ft) maximum for all cells.

See Temperature and Pressure graphs for more information.

Dimensions

Dual-Threaded Electrodes

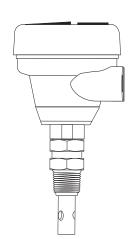




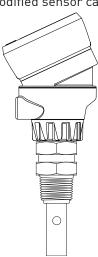
* Although these electrodes look similar in design, there is an inherent difference. From the bottom view, the 2841 electrode features a simple plastic insert. However, the 2842 electrode features a complex plastic insert with four holes through which liquid flows.

Integral Mount Sensor


The 2839-2842 Dual Threaded Conductivity Electrodes can be directly mounted to a 3-8850-3 transmitter, using the 8052 Integral Mount Kit, and a customer modified sensor cable length.



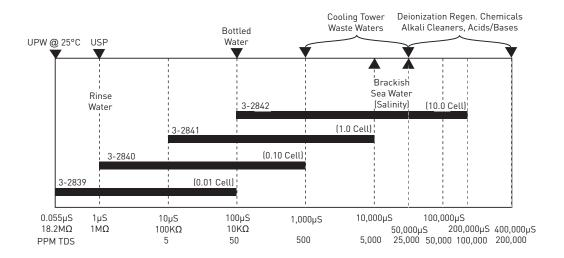
The 2839-2842 Dual Threaded Conductivity Electrodes can be directly mounted to a 3-9900-1 transmitter, 3-9900.396 direct conductivity module, 3-9900.396 angle adjust adapter and the 8052 Integral Mount Kit, and a customer modified sensor cable length.



In-Line Installation



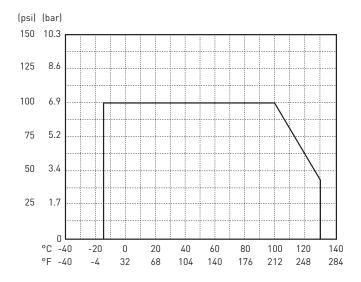
Operating Range Chart



Operating Temperature/Pressure Graphs

Note:

The pressure/temperature graphs are specifically for the Signet sensor. During system design the specifications of all components must be considered. In the case of a metal piping system, the PVDF process connector provided with the sensor may reduce the overall system working pressure.




Application Tips

- Use 2839 series electrodes with the 3-2850-63 electronics and 8900 for applications requiring multiple measuring points.
- Liquid levels must be high enough to cover vent hole on sensor body.
- Install sensors in an area that will remain free of air bubbles and sediment build-up.
- Conductivity measurements are affected if electrodes are coated by process substances.
- Use Model 2839 with the 2850/8900 for low conductivity applications requiring multiple measuring points.

Ordering Notes

- 1) The Conductivity Certification tools are compatible with the following Signet Instruments: 8900, 9900.
- 2) The sensor cable can be extended up to 30 m (100 ft). See restrictions under General specifications.



Ordering Information

Sensors for use with 9900, 2850, and 8860 Instruments

Mfr. Part No.	Code	Cell Constant	Connection	Thread Size(s)	Cable Length
3-2839-1V	159 001 810	0.01 cm-1	Dual threaded	¾ inch NPT	4.6 m (15 ft)
3-2839-1VD	159 001 811	0.01 cm-1	Dual threaded	ISO 7/1-R 3/4	4.6 m (15 ft)
3-2840-1V	159 001 812	0.1 cm-1	Dual threaded	¾ inch NPT	4.6 m (15 ft)
3-2840-1VD	159 001 813	0.1 cm-1	Dual threaded	ISO 7/1-R 3/4	4.6 m (15 ft)
3-2841-1V	159 001 814	1.0 cm-1	Dual threaded	¾ inch NPT	4.6 m (15 ft)
3-2841-1VD	159 001 815	1.0 cm-1	Dual threaded	ISO 7/1-R 3/4	4.6 m (15 ft)
3-2842-1V	159 001 816	10 cm-1	Dual threaded	¾ inch NPT	4.6 m (15 ft)
3-2842-1VD	159 001 817	10 cm-1	Dual threaded	ISO 7/1-R 3/4	4.6 m (15 ft)

Special Order Options - Please consult the factory

Cable length extensions of up to 30 m (100 ft) are available.

For resistivity measurements above 10 $M\Omega$ when used with the 8860, consult factory.

Accessories and Replacement Parts

Mfr. Part No.	Code	Description
3-2850.101-1	159 001 392	Plug-in NIST traceable recertification tool, 1.0 µS simulated,
		for use with 8900, 2850 and 9900
3-2850.101-2	159 001 393	Plug-in NIST traceable recertification tool, 2.5 µS simulated,
		for use with 8900, 2850 and 9900
3-2850.101-3	159 001 394	Plug-in NIST traceable recertification tool, 10.0 μS simulated,
		for use with 8900, 2850 and 9900
3-2850.101-4	159 001 395	Plug-in NIST traceable recertification tool, 18.2 MΩ simulated,
		for use with 8900, 2850 and 9900
3-2850.101-5	159 001 396	Plug-in NIST traceable recertification tool, 10.0 M Ω simulated,
		for use with 8900, 2850 and 9900
3-2850-61	159 001 400	Universal junction box, conductivity electronics, digital (S ³ L) output
3-2850-62	159 001 401	Universal junction box, conductivity electronics, 4 to 20 output
3-8052	159 000 188	¾ in. integral mounting kit
5523-0322	159 000 761	Sensor cable (per ft), 3 cond. plus shield, 22 AWG,
		for cable extension through a junction box for the following sensors: 3-2840, 3-2841, 3-2842
3-8050-1	159 000 753	Universal mount junction box